



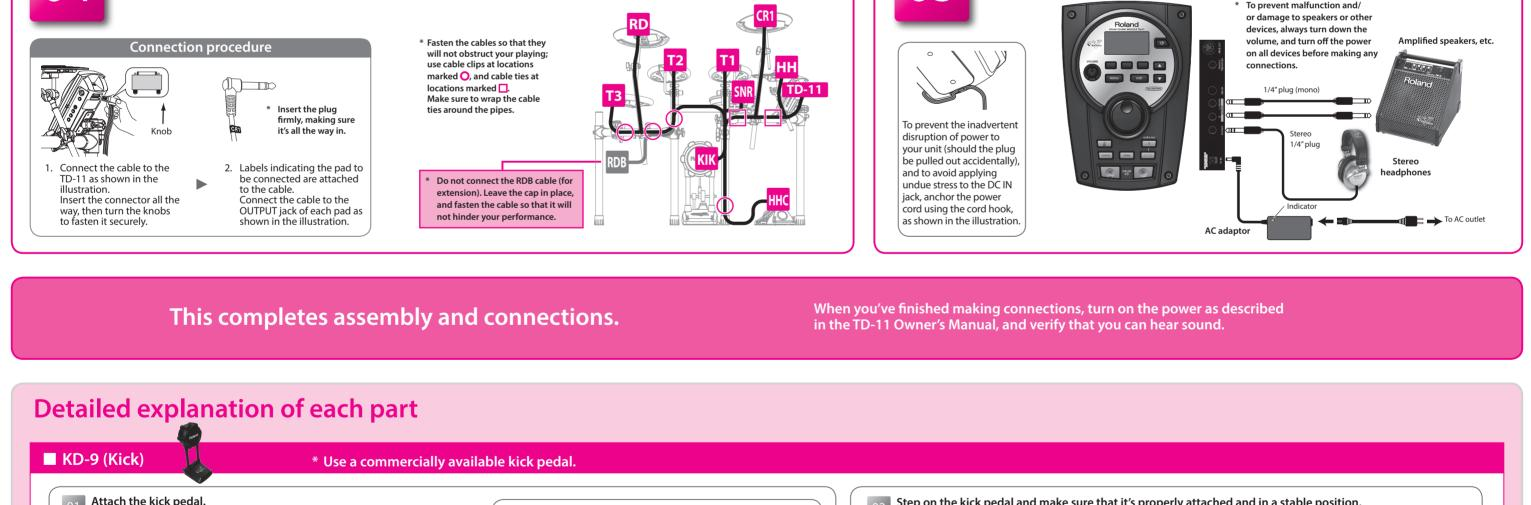
Connect the pads to the drum sound module

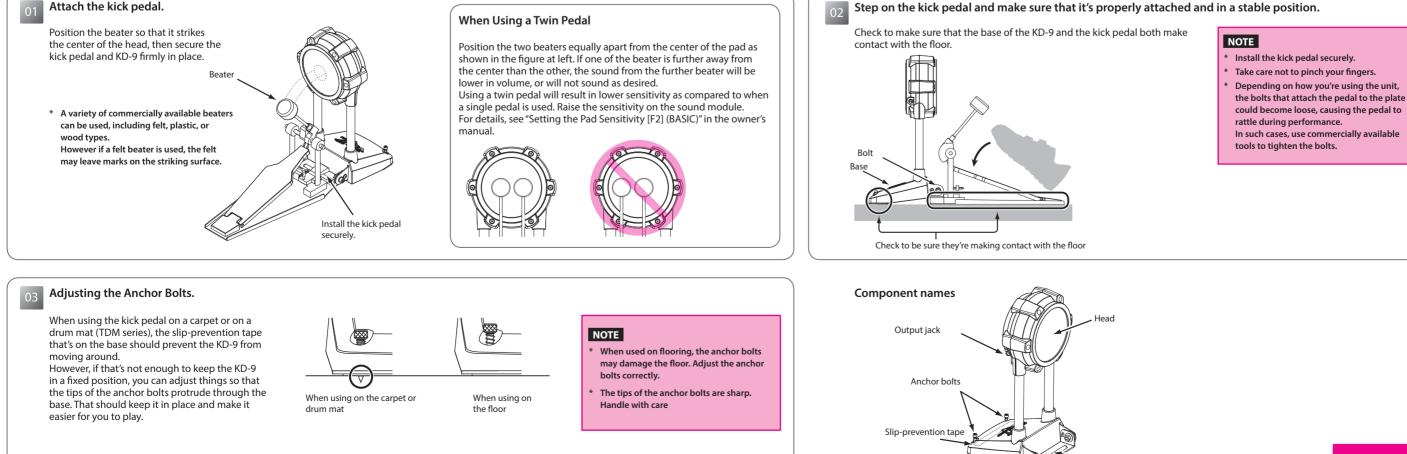
As seen from the front



Base

Connect the AC adaptor and speakers






Mounting plate for the kick pedal

Other side

Detailed explanation of each part



USING THE UNIT SAFELY

INSTRUCTIONS FOR THE PREVENTION OF FIRE, ELECTRIC SHOCK, OR INJURY TO PERSONS

Placement Do not expose the unit to direct sunlight, place it near

IMPORTANT NOTES

Additional Precautions

Copyrights/Licences/Trademarks

About A WARNING and A CAUTION Notices

≜ WARNING	Used for instructions intended to alert the user to the risk of death or severe injury should the unit be used improperly.
A CAUTION	Used for instructions intended to alert the user to the risk of injury or material damage should the unit be used improperly.
	* Material damage refers to damage or other adverse effects caused with respect to the home and all its furnishings, as well to domestic animals or pets.

About the Symbols

- The \triangle symbol alerts the user to important instructions or warnings. The specific meaning of the symbol is 🕂 determined by the design contained within the triangle. In
- the case of the symbol at left, it is used for general cautions, warnings, or alerts to danger.
- The Symbol alerts the user to items that must never be carried out (are forbidden). The specific thing that must (\mathbb{R}) not be done is indicated by the design contained within the circle. In the case of the symbol at left, it means that the unit must never be disassembled.
 - The symbol alerts the user to things that must be carried out. The specific thing that must be done is indicated by the design contained within the circle. In the case of the symbol at left, it means that the power-cord plug must be unplugged from the outlet.

ALWAYS OBSERVE THE FOLLOWING

72

WARNING

Do not disassemble or modify by yourself

Do not open or perform any internal modifications on the unit. (The only exception would be where this manual provides specific instructions which should be followed in order to put in place user-installable options.)

Do not repair or replace parts by yourself

Do not attempt to repair the unit. or replace parts within it (except when this manual provides specific instructions directing you to do so). Refer all servicing to your retailer, the nearest Roland Service Center, or an authorized Roland distributor, as listed on the "Information."

Do not use or store in the following types of locations

 Subject to temperature extremes (e.g., direct sunlight in an enclosed vehicle, near a heating duct, on top of heat-generating equipment); or are

- Damp (e.g., baths, washrooms, on wet floors); or are
- · Exposed to steam or smoke; or are
- Subject to salt exposure; or are
- · Humid; or are
- · Exposed to rain; or are
- · Dusty or sandy; or are
- Subject to high levels of vibration and shakiness.

Use only stand (MDS series) that is recommended

This unit should be used only with a stand (MDS series) that is recommended by Roland.

Do not place in an unstable location

When using the unit with a stand (MDS series) recommended by Roland, the stand must be carefully placed so it is level and sure to remain stable. If not using a stand, you still need to make sure that any location you choose for placing the unit provides a level surface that will properly support the unit, and keep it from wobbling.

/ WARNING Don't allow foreign objects or liquids to enter unit; never place containers with liquid on unit

Do not place containers containing liquid on this product. Never allow foreign objects (e.g., flammable objects, coins, wires) or liquids (e.g., water or juice) to enter this

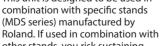
product. Doing so may cause short circuits, faulty operation, or other malfunctions. Adults must provide supervision in places where

children are present When using the unit in locations where children are present, be careful so no mishandling of the unit can take place. An adult should always be on hand to provide supervision and guidance.

Do not drop or subject to strong impact

Protect the unit from strong impact. (Do not drop it!)

Use only the specified stand (s) This unit is designed to be used in



other stands, you risk sustaining injuries as the result of this product dropping down or toppling over due to a lack of stability.

Evaluate safety issues before using stands

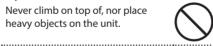
Even if you observe the cautions given in the owner's manual and setup quide, certain types of handling may allow this product to

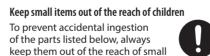
cause the stand to overturn. before using this product.

Try to prevent cords and cables from becoming entangled. Also, all cords and cables should be placed so they are out of the reach of children.

A CAUTION

Avoid climbing on top of the unit, or placing heavy objects on it





 Removable Parts nuts, washers, screws, anchor bolts, springs

环保使用期限

部件名称

附件(电源线、交流适配器等)

电子部件(印刷电路板等)

外売 (売体)

本资料适用于 2007 年 3 月 1 日以后本公司所制造的产品。

产品中有毒有害物质或元素的名称及含量

因根据现有的技术水平,还没有什么物质能够代替它。

不当的使用,将会导致有害物质泄漏的危险。

铅(Pb)

 \times

定期限内,产品中所含的有害物质不致引起环境污染,不会对人身、财产造成严重的不良影响。

0

有毒有害物质或元素

0

0

镉(Cd) 六价铬(Cr(VI))

环保使用期限仅在遵照产品使用说明书,正确使用产品的条件下才有效。

汞(Hg)

0

0

0

×: 表示该有毒有害物质至少在该部件的某一均质材料中的含量超出 SJ/T11363-2006 标准规定的限量要求

O: 表示该有毒有害物质在该部件所有均质材料中的含量均在 SJ/T11363-2006 标准规定的限量要求以下。

children.

- devices that radiate heat, leave it inside an enclosed vehicle, or otherwise subject it to temperature extremes. Excessive heat can deform or discolor the unit.
- When moved from one location to another where the temperature and/or humidity is very different, water droplets (condensation) may form inside the unit. Damage or malfunction may result if you attempt to use the unit in this condition. Therefore, before using the unit, you must allow it to stand for several hours, until the condensation has completely evaporated.

• Do not allow rubber, vinyl, or similar materials to remain on this unit for long periods of time. Such objects can discolor or otherwise harmfully affect the finish.

· Do not put anything that contains water on this unit. Also, avoid the use of insecticides, perfumes, alcohol, nail polish, spray cans, etc., near the unit. Swiftly wipe away any liquid that spills on the unit using a dry, soft cloth.

Maintenance

· For everyday cleaning wipe the unit with a soft, dry cloth or one that has been slightly dampened with water. To remove stubborn dirt, use a cloth impregnated with a mild, nonabrasive detergent. Afterwards, be sure to wipe the unit thoroughly with a soft, dry cloth.

(KD-9) As routine maintenance, you should wipe the striking surface using a dry, soft cloth.

 Never use benzine, thinners, alcohol or solvents of any kind. to avoid the possibility of discoloration and/or deformation.

- The rubber portion of the striking surface is treated with a preservative to maintain its performance. With the passage of time, this preservative may appear on the surface as a white stain, or reveal how the pads were struck during product testing. This does not affect the performance or functionality of the product, and you may continue using it with confidence.
- Continuous plaving may cause dis-coloration of the pad, but this will not affect the Pad's function

 Do not insert hands or fingers into the locations indicated with arrows in the illustrations. Otherwise, you risk getting injured or causing damage to the product.



• Use a reasonable amount of care when using the unit's buttons, sliders, or other controls; and when using its jacks and connectors. Rough handling can lead to malfunctions.

· When disconnecting all cables, grasp the connector itself never pull on the cable. This way you will avoid causing shorts, or damage to the cable's internal elements.

• When you need to transport the unit, package it in the box (including padding) that it came in, if possible. Otherwise, you will need to use equivalent packaging materials.

 When connection cables with resistors are used, the volume level of equipment connected to the inputs (MIX IN jack) may be low. If this happens, use connection cables that do not contain resistors

• In the interest of product improvement, the specifications and/or appearance of this unit are subject to change without prior notice.

• It is forbidden by law to make an audio recording, video recording, copy or revision of a third party's copyrighted

work (musical work, video work, broadcast, live performance, or other work), whether in whole or in part, and distribute, sell, lease, perform, or broadcast it without the permission of the copyright owner.

 Do not use this product for purposes that could infringe on a copyright held by a third party. We assume no responsibility whatsoever with regard to any infringements of third-party copyrights arising through your use of this product

• The copyright of content in this product (the sound waveform data, style data, accompaniment patterns, phrase data, audio loops and image data) is reserved by Roland Corporation.

 Purchasers of this product are permitted to utilize said content for the creating, performing, recording and distributing original musical works.

 Purchasers of this product are NOT permitted to extract said content in original or modified form, for the purpose of distributing recorded medium of said content or making them available on a computer network.

• MMP (Moore Microprocessor Portfolio) refers to a patent portfolio concerned with microprocessor architecture, which was developed by Technology Properties Limited (TPL). Roland has licensed this technology from the TPL Group

MPEG Layer-3 audio compression technology is licensed from Fraunhofer IIS Corporation and THOMSON Multimedia Corporation.

ASIO is a trademark of Steinberg Media Technologies GmbH

• Roland, SuperNATURAL, V-Drums, V-COMPACT are either registered trademarks or trademarks of Roland Corporation in the United States and/or other countries

 Company names and product names appearing in this document are registered trademarks or trademarks of their respective owners

For C.A. US (Proposition 65) -



多溴联苯(PBB)

0

多溴二苯醚(PBDE)

0

0

m Hausmüll gesammelt werden muss gemäß den regionalen estimmungen. Mit diesem Symbol gekennzeichnete Produkte dürfen cht zusammen mit den Hausmüll entsorgt werden. 2e symbole indique que dans les pays de l'Union européenne, ce roduit doit être collecté séparément des ordures ménagères selon les irectives en vigueur dans chacun de ces pays. Les produits portant ce ymbole ne doivent pas être mis au rebut avec les ordures ménagères. ER 此标志适用于在中国国内销售的电子信息产品,表示环保使用期限的年数。所谓环保使用期限是指在自制造日起的规

Juesto simbolo indica che nei paesi della Comunità europea questo orodotto deve essere smaltito separatamente dai normali rifiuti dome econdo la legislazione in vigore in ciascun paese. I prodotti che ripc uesto simbolo non devono essere smaltiti inisime ai rifiuti domesti Ai sensi dell'art. 13 del D.Lgs. 25 luglio 2005 n. 151.

X

- e símbolo indica que en los países de la Unión Europea este producto te recogerse aparte de los residuos domésticos, tal como esté ulado en cada zona. Los productos con este símbolo no se deben iositar con los residuos domésticos. ES
- e símbolo indica que nos países da UE, a recolha deste produto erá ser feita separadamente do lixo doméstico, de acordo com os ulamentos de cada região. Os produtos que apresentem este símbolo o deverão ser eliminados juntamente com o lixo doméstico. PT
- it symbool geeft aan dat in landen van de EU dit product gescheiden n huishoudelijk afval moet worden aangeboden, zoals bepaald per meente of regio. Producten die van dit symbool zijn voorzien, ogen niet samen met huishoudelijk afval worden verwijderd. NL
- ette symbol angiver, at i EU-lande skal dette produkt opsamles adskilt a husholdningsaffald, som defineret i hver enkelt region. Produkter ed dette symbol må ikke smides ud sammen med husholdningsaffald. DK
- Dette symbolet indikerer at produktet må behandles som spesialavfall i EU-land, iht. til retningslinjer for den enkelte regionen, og ikke kastes sammen med vanlig husholdningsavfall. Produkter som er merket med dette symbolet, må ikke kastes sammen med vanlig husholdningsavfall. NO

uuonansavaan. Tämä merkinttä ilmaisee, että tuote on EU-maissa kerättävä erillään koittalousjätteistä kunkin alueen voimassa olevien määräysten mukaisesti. Tällä merkinnällä varustettuja tuotteita ei saa hävittää koittalousjätteiden mukana. This symbol indicates that in EU countries, this product must be collected separately from household waste, as defined in each region. Products bearing this symbol must not be discarded together with household waste. E Dieses Symbol bedeutet, dass dieses Produkt in EU-Ländern getrennt Ez a szímbólum azt jelenti, hogy az Európai Unióban ezt a terméket a háztartási hulladéktől elkülönítve, az adott régióban érvényes HU zahályozás szerint kell gyűjteni. Az ezzel a szinbőlummal ellátott termékeket nem szabad a háztartási hulladék közé dobni. Symbol oznacza, że zgodnie z regulacjami w odpowiednim regionie, krajach UE produktu nie należy wyrzucać z odpadami domowymi. Poddułćyw protrzować tum cymbolam mie progra utulizanych tum cymbolam nie program. PL dpadami domowymi.

WARNING

This product contains chemicals known to cause cancer, birth defects and other reproductive harm, including lead.

SE

ento symbol udává, že v zemích EU musí být tento výrobek sbírán Iděleně od domácího odpadu, jak je určeno pro každý region. Výrobk ssoucí tento symbol se nesmí vyhazovat spolu s domácím odpadem. CZ

Symbolen anger att i EU-länder måste den här produkten kasseras separat från hushållsavfall, i enlighet med varje regions bestämmelser. Produkter med den här symbolen får inte kasseras tillsammans med hushållsavfall.

- Tento symbol vyjadruje, že v krajinách EÚ sa musí zber tohto produktu vykonávať oddelene od domového odpadu, podľa nariadení platných v konkrétnej krajine. Produkty s týmto symbolom sa nesmú vyhadzovať spolu s domovým odpadom. SK
- Spöns vontor, in comparation See sümbol näitab, et EL-i maades tuleb see toode olemprügist eraldi koguda, nii nagu on igas piirkonnas määratletud. Selle sümboliga märgitud tooteid ei tohi ära visata koos olmeprügiga. ▣
- Šis simbolis rodo, kad ES šalyse šis produktas turi būti surenkamas atskirai nuo buitinių atliekų, kaip nustatyta kiekviename regione. Šiu simboliu paženklinti produktai neturi būti išmetami kartu su buitinėm: G
- imbols norāda, ka ES valstīs šo produktu jāievāc atsevišķi no aimniecības atkritumiem, kā noteikts katrā reģionā. Produktus ar ši LV bolu nedrīkst izmest kopā ar māisai
- SI

samoto neurissi izinesi kopa ai majaanimeetoas advitatineni. Ta simbol Označnje, da je treba privizova v državah EU Zbirati ločeno gospodinjskih odpadkov, tako kot je določeno v vsaki regiji. Proizvoc tem znakom ni dovoljeno odlagati skupaj z gospodinjskimi odpadki. To orlugboa ozni otnobljavos u oraz gjoger tje EL: to ovyzezogu or opočio zojeta va oužkjerta zgogorá do ta strakoara osucat arosofigurata, otupo je óra nogôžkovra o zúdľa ratogoji. Ta znočina zo se dejoov ro ovyzezogu otupčolo čev nejetat va anogofartovta jadči µe ta osucata arosofigurata. GR



Please be mindful of any safety issues

Manage cables for safety